Servbees Brand Guidelines

The information contained in these documents is confidential, privileged, and only for the information of the intended recipient and may not be used, published, or redistributed without the prior written consent of Servbees

Servbees Master Logo

This is the most prominent element of our brand.

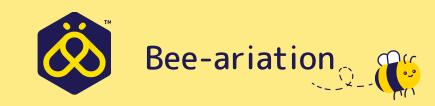
It's a combination of the signature "Buzybee" graphic and the Servbees wordmark. The two intersecting shapes meeting in a location pin form a bee. It represents our energy, who we are, and what we aim to be—a hardworking, innovative hustler, and a Buzzybee that intertwines technology and business, making it accessible and easy for all.

As it's the visual heart of our brand, we've put a lot of love and hard work into building the Servbees logo. Check out this guide so you can help Filipino businesses tell their story and make a buzz!















Natural environment



Reverse

Color Executions Standard Servbees logo on white background Royal Blue Servbees logo on Cyber Yellow background Cyber Yellow Servbees logo on Royal Blue background

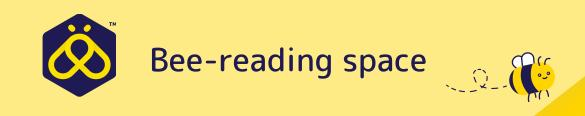




HORIZONTAL as the main format, with the icon and brand name side-by-side.



VERTICAL for smaller spaces, with the brand name at the bottom.







Don't forget, Servbees logo needs its own space—no other elements buzzing around please. If it's the horizontal logo, it has to be surrounded with a clear space that is equal to the width of the letter "s" of the logotype. For the vertical logo, it should have an empty space around it that is equal to the width of the letters "se" of the logotype.



PRINT
26.4mm

Servbees

PRINT
6.3mm

100px

Servbees

DIGITAL
24px

DIGITAL

PRINT
10.5mm

The servbees

DIGITAL 40px

TM
servbees

MINIMUM LOGO SIZES



When you see the Servbees logo, you see not just the brand but all the buzzybees in the metro. So bee careful with where you put it, check how it would look like, and ensure it makes a buzz wherever it appears.



Don't stretch the logo in any way.



Don't rotate, skew, stretch, or distort in any way.



Don't use on non complimentary background.



Don't change the colors.



Don't add on busy picture.

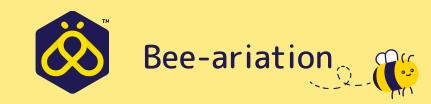


Don't add strokes, glow or shadow.



Don't use font as logo.

REMEMBER The buzzybee must be looking up at all times. That means no rotating, altering, or changing of style. Only use the Servbees brand colors. Give it enough space. No extra elements or accessories. It already looks awesome!







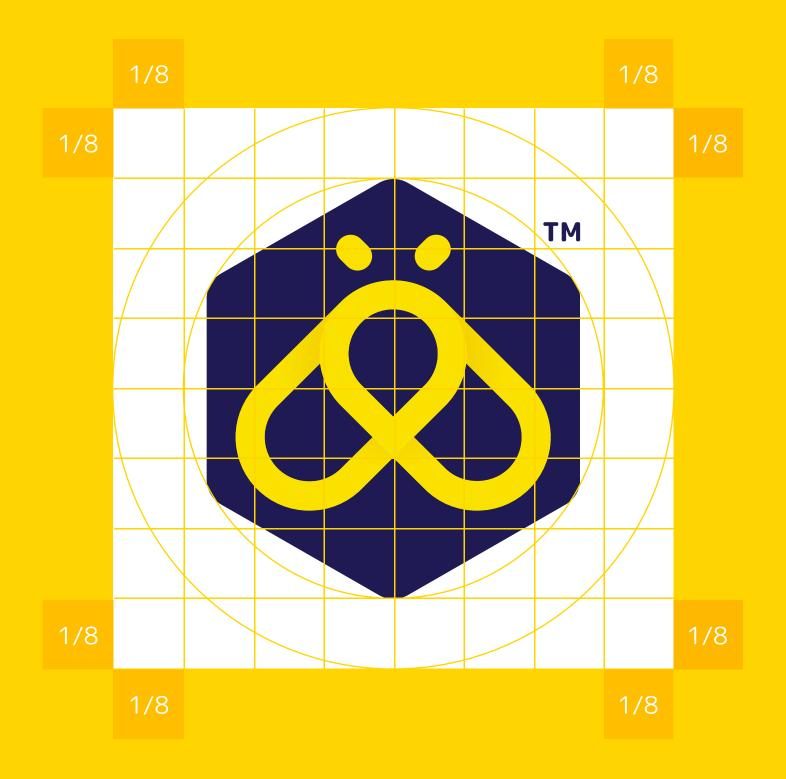


Natural environment



Reverse

Color Executions Standard Servbees logo on white background Royal Blue Servbees logo on Cyber Yellow background Cyber Yellow Servbees logo on Royal Blue background





APP ICON'S grid unit should be the 1/8 of the canvas and the logo must fit inside a circle aligned to it.





Download the app to book!







Download the app to book!





Vertical Horizontal